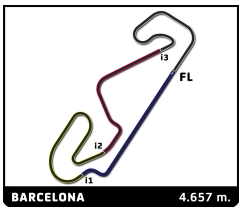

SBK Junior
ESBK CIRCUIT DE BARCELONA-CATALUNYA
Entrenamiento Libre 3

Sector Analysis

Invalidated Lap | Personal Best | Session Best | **B** Crossing the pit lane

2 Natalia RIVERA — ESP
I+DENT RACING TEAM — YAMAHA

Lap	Time	Sector 1	Sector 2	Sector 3	Sector 4	T.Spd
1	2:32.832	50.669	38.614	26.413	37.136	143.8
2	2:04.281	24.079	37.325	26.496	36.381	198.0
3	2:02.716	23.558	37.149	25.942	36.067	197.7
4	2:02.016	23.431	36.721	25.985	35.879	201.0
5	2:01.898	23.355	36.915	25.959	35.669	199.5
6	2:02.135	23.297	36.811	26.118	35.909	198.0
7	2:01.522	23.384	36.624	25.710	35.804	195.2
8	2:01.457	23.493	36.555	25.895	35.514	194.1
9	2:03.346	23.861	37.652	26.051	35.782	197.3
10	2:01.950	23.488	36.669	25.950	35.843	194.1
11	2:12.892 B	23.663	37.342	26.214	45.673	192.8
12	3:33.883	1:53.851	37.551	26.446	36.035	55.6
13	2:01.928	23.423	37.002	25.878	35.625	195.5
14	2:01.666	23.349	36.712	25.841	35.764	195.5
15	2:00.739	23.102	36.602	25.596	35.439	200.2
16	2:02.497	23.241	37.356	25.903	35.997	198.4
17	2:02.877	23.563	37.087	25.883	36.344	193.1
18	2:03.394	23.814	36.941	25.842	36.797	191.1
19	2:04.631	23.651	36.886	26.189	37.905	191.7

4 Eric FERNANDEZ — ESP
TEAM SPEED RACING — KAWASAKI

Lap	Time	Sector 1	Sector 2	Sector 3	Sector 4	T.Spd
1	2:39.652	55.329	41.934	26.024	36.365	110.4
2	1:58.051	22.413	36.258	24.985	34.395	207.1
3	1:57.187	22.233	35.680	24.890	34.384	206.3
4	1:56.913	22.206	35.710	24.879	34.118	202.5
5	1:58.063	22.646	36.101	25.070	34.246	207.1
6	1:58.349	22.372	35.889	24.915	35.173	206.7
7	2:12.304	22.473	41.316	26.691	41.824	198.8
8	1:58.645	22.451	35.984	24.893	35.317	200.2
9	1:57.791	22.464	35.933	24.940	34.454	203.6
10	2:19.798 B	28.539	40.621	25.886	44.752	196.6
11	7:16.463	5:13.215	51.095	28.063	44.090	153.8
12	2:01.973	23.232	39.069	25.056	34.616	196.6
13	1:56.678	22.283	35.711	24.545	34.139	200.2
14	1:58.748	23.597	36.153	24.988	34.010	198.4
15	2:27.837	22.419	38.048	27.710	59.660	204.4
16	2:24.399 B	23.247	37.594	27.594	55.964	198.4
17	2:23.366	42.779	40.014	25.988	34.585	121.3

6 Guilherme MARQUES — PRT
MIGUEL OLIVEIRA FAN CLUB — YAMAHA

Lap	Time	Sector 1	Sector 2	Sector 3	Sector 4	T.Spd
1	2:21.597	41.075	37.689	26.276	36.557	133.4

8 Carlos GIMENEZ — ESP
ARCO-MOTOR UNIVERSITY TEAM — YAMAHA

Lap	Time	Sector 1	Sector 2	Sector 3	Sector 4	T.Spd
1	3:09.450	1:30.628	37.587	25.794	35.441	108.8
2	1:59.239	23.341	36.212	25.069	34.617	194.8
3	1:57.999	22.796	35.860	24.917	34.426	197.3
4	2:11.646 B	22.641	36.689	26.534	45.782	199.1
5	2:55.685	1:03.905	48.538	27.965	35.277	105.3
6	2:02.590	23.278	39.204	25.078	35.030	204.0
7	1:58.110	22.274	35.772	25.296	34.768	205.1
8	1:58.606	22.729	35.947	25.117	34.813	201.0
9	1:57.794	22.606	35.787	24.869	34.532	201.0
10	1:58.132	22.555	35.769	24.787	35.021	202.1
11	2:17.968 B	24.327	38.324	25.674	49.643	184.3
12	7:51.581 B	6:02.161	42.972	25.433	41.015	128.1
13	7:29.458	5:44.471	39.389	26.559	39.039	107.1
14	2:00.432	23.081	36.690	25.331	35.330	197.3

15 Aaron GARCIA — ESP
TJT RACING — KAWASAKI

Lap	Time	Sector 1	Sector 2	Sector 3	Sector 4	T.Spd
1	2:14.857	34.972	37.846	26.231	35.808	145.2
2	2:01.774	23.913	37.103	25.416	35.342	191.1
3	2:08.525 B	23.092	37.905	26.188	41.340	201.7
4	3:30.680 B	1:43.278	37.919	26.056	43.427	116.5
5	2:18.998	40.909	36.916	25.821	35.352	127.0
6	2:01.616	23.056	37.273	25.370	35.917	203.2
7	2:14.692 B	24.194	38.781	25.914	45.803	202.8
8	5:38.139 B	3:46.374	38.162	26.576	47.027	141.7
9	2:20.371	42.309	37.223	25.617	35.222	129.4
10	2:01.145	23.326	36.977	25.550	35.292	194.1
11	2:00.901	22.979	36.968	25.463	35.491	201.7
12	2:00.306	23.414	36.389	25.387	35.116	199.5
13	2:07.255 B	22.874	36.895	25.504	41.982	201.0
14	3:11.069	1:30.316	39.572	25.721	35.460	123.7
15	2:03.947	23.513	39.612	25.452	35.370	191.4
16	2:01.878	23.470	37.313	25.602	35.493	192.4
17	2:01.580	23.598	36.951	25.464	35.567	190.4

16 Michal A. BUDZIASZEK — POL
I+DENT RACING TEAM — YAMAHA

Lap	Time	Sector 1	Sector 2	Sector 3	Sector 4	T.Spd
1	2:29.734	48.583	38.047	26.478	36.626	147.3
2	2:02.986	23.808	37.120	26.071	35.987	198.4
3	2:02.643	23.422	37.017	25.996	36.208	201.0
4	2:01.413	23.156	36.629	25.926	35.702	201.3
5	2:01.584	23.278	36.669	26.053	35.584	204.4
6	2:01.663	23.362	36.710	25.748	35.843	201.0
7	2:16.569 B	23.729	36.910	26.892	49.038	195.9
8	3:22.818	1:43.709	37.075	26.184	35.850	143.1
9	2:02.145	23.840	36.815	25.852	35.638	193.1
10	2:02.520	23.676	36.928	26.032	35.884	195.9
11	2:02.761	23.703	37.056	26.175	35.827	194.1
12	2:03.398	23.856	36.968	26.449	36.125	192.8
13	2:02.553	23.711	37.083	25.774	35.985	193.8
14	2:01.433	23.355	36.586	25.912	35.580	200.2
15	2:01.857	23.578	37.116	25.925	35.238	197.0
16	2:00.967	23.350	36.944	25.620	35.053	194.8
17	2:01.214	23.282	36.576	25.598	35.758	199.5
18	2:03.397	23.571	37.187	26.263	36.376	193.1
19	2:02.948	23.839	37.171	26.153	35.785	191.1

17 Samuel DIAZ — ESP
TECNIRACING — KAWASAKI

Lap	Time	Sector 1	Sector 2	Sector 3	Sector 4	T.Spd
1	2:17.814	38.469	38.007	26.124	35.214	143.2
2	2:00.000	23.248	36.540	25.385	34.827	204.7
3	1:58.858	22.711	36.018	25.080	35.049	205.1
4	1:58.113	22.435	35.857	25.030	34.791	207.9
5	1:58.358	22.446	36.004	25.137	34.771	206.7
6	2:00.353	22.918	37.117	25.385	34.933	199.9

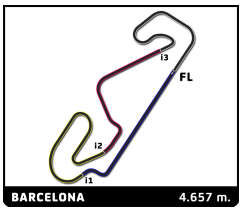

SBK Junior
ESBK CIRCUIT DE BARCELONA-CATALUNYA
Entrenamiento Libre 3

Sector Analysis

Invalidated Lap | Personal Best | Session Best | B Crossing the pit lane

Lap	Time	Sector 1	Sector 2	Sector 3	Sector 4	T.Spd
7	2:14.631 B	22.998	36.884	26.552	48.197	202.1
8	9:18.312	7:35.785	41.406	25.950	35.171	109.9
9	1:58.837	22.736	36.098	25.315	34.688	199.9
10	2:00.508	23.584	36.410	25.432	35.082	202.5
11	1:59.698	22.878	36.157	25.489	35.174	198.0
12	2:04.017	23.262	38.091	26.139	36.525	195.9
13	1:59.183	22.895	35.965	25.286	35.037	198.4
14	1:59.937	22.811	36.083	25.721	35.322	198.4
15	1:59.776	23.326	36.309	25.267	34.874	193.8
16	1:58.736	22.928	35.832	25.161	34.815	199.9
17	2:02.024	23.420	38.213	25.393	34.998	196.6

18 Joan SANTOS — ESP
QRG MOTOR RACING — KAWASAKI

Lap	Time	Sector 1	Sector 2	Sector 3	Sector 4	T.Spd
1	4:22.308	2:43.502	36.951	25.429	36.426	109.6
2	1:59.484	23.002	36.161	25.169	35.152	200.2
3	1:59.073	22.641	36.382	25.139	34.911	202.1
4	1:59.382	22.729	36.399	25.232	35.022	201.3
5	1:59.964	22.916	36.376	25.362	35.310	200.6
6	2:24.244 B	22.916	39.676	27.188	54.464	201.0
7	4:58.101	3:18.564	38.014	25.750	35.773	147.3
8	2:01.276	23.016	37.136	25.635	35.489	198.0
9	2:00.684	23.075	36.975	25.334	35.300	197.7
10	2:00.130	22.892	36.689	25.373	35.176	201.3
11	2:03.840	24.008	38.672	25.723	35.437	198.8
12	2:01.445	22.989	37.231	25.594	35.631	199.5
13	2:04.458	23.069	37.042	25.949	38.398	198.8
14	2:00.911	22.835	36.933	25.456	35.687	202.5
15	2:01.995	22.993	37.322	25.740	35.940	198.8
16	2:03.772	23.628	37.982	26.054	36.108	196.2
17	2:05.824	23.287	37.367	25.971	39.199	196.6

20 Javier CORRAL — ESP
ARCO-MOTOR UNIVERSITY TEAM — YAMAHA

Lap	Time	Sector 1	Sector 2	Sector 3	Sector 4	T.Spd
1	3:20.278	1:39.789	38.145	26.386	35.958	127.6
2	2:01.822	23.628	36.923	25.747	35.524	193.5
3	2:00.927	23.347	36.842	25.435	35.303	193.1
4	2:00.724	23.248	36.698	25.440	35.338	194.8
5	2:00.506	23.224	36.588	25.432	35.262	194.1
6	2:18.248 B	23.808	39.307	27.371	47.762	193.1
7	8:45.009	7:05.890	37.268	25.872	35.979	126.0
8	2:00.392	23.236	36.703	25.440	35.013	195.5
9	2:07.766	23.032	37.073	25.989	41.672	198.0
10	2:00.425	23.121	36.603	25.326	35.375	197.7
11	1:59.990	23.156	36.474	25.280	35.080	197.0
12	1:59.883	22.938	36.449	25.245	35.251	198.8
13	2:16.343 B	23.916	38.819	26.655	46.953	189.1
14	5:59.415	4:13.839	42.785	26.542	36.249	95.4

22 Alejandro CARRION — ESP
DR7 HMAX — KAWASAKI

Lap	Time	Sector 1	Sector 2	Sector 3	Sector 4	T.Spd
1	2:24.740	45.581	37.318	25.302	36.539	147.3
2	1:58.170	22.594	36.259	25.167	34.150	204.7
3	1:56.544	21.933	35.633	24.534	34.444	209.1
4	1:56.856	22.336	35.554	24.572	34.394	205.9
5	1:55.958	22.010	35.458	24.517	33.973	209.1
6	2:01.825	22.639	39.309	25.132	34.745	209.5
7	2:12.397 B	22.687	36.232	25.704	47.774	209.9
8	21:57.201	...	39.302	28.918	45.328	142.7
9	2:02.658	23.650	38.648	25.424	34.936	195.5
10	1:58.004	22.456	36.346	24.852	34.350	201.3

23 Jordi RAPOSEIRAS — AND
ILUSION TEAM — KAWASAKI

Lap	Time	Sector 1	Sector 2	Sector 3	Sector 4	T.Spd
1	2:25.055	39.268	41.534	26.906	37.347	139.4
2	2:02.266	22.942	37.314	25.887	36.123	209.5
3	2:01.732	22.972	37.284	25.735	35.741	208.3
4	2:01.912	23.028	37.108	25.675	36.101	202.1
5	2:01.619	23.133	37.157	25.631	35.698	201.3
6	2:01.389	22.989	36.959	25.758	35.683	201.0
7	2:13.233 B	22.938	37.090	25.632	47.573	202.5
8	7:15.029	5:24.125	45.272	27.461	38.171	149.1
9	2:02.149	23.146	37.152	25.897	35.954	200.6
10	2:01.343	23.113	37.004	25.639	35.587	199.9
11	2:09.010	23.141	37.034	25.695	43.140	198.4
12	2:09.411	23.100	44.669	25.719	35.923	201.3
13	2:01.291	23.013	36.898	25.775	35.605	202.5
14	2:01.345	22.980	37.084	25.594	35.687	199.5
15	2:04.150	23.935	37.104	25.608	37.503	195.5
16	2:15.135	23.550	49.605	25.708	36.272	201.7
17	2:01.202	23.076	36.823	25.447	35.856	201.3

26 Jose M. OSUNA — ESP
DEZA □ BOX 77 RACING TEAM — KAWASAKI

Lap	Time	Sector 1	Sector 2	Sector 3	Sector 4	T.Spd
1	2:39.389	56.858	39.378	26.569	36.584	144.8
2	2:01.047	23.197	36.862	25.470	35.518	199.5
3	1:59.559	22.791	36.448	25.314	35.006	201.7
4	2:15.949 B	22.475	36.517	25.679	51.278	204.4
5	6:27.905	4:49.617	37.042	25.798	35.448	131.5
6	2:00.544	23.120	36.624	25.565	35.235	197.7
7	2:00.414	23.011	36.476	25.592	35.335	196.6
8	2:00.184	22.937	36.471	25.514	35.262	198.4
9	1:59.497	22.904	36.385	25.175	35.033	197.3
10	1:59.757	22.902	36.422	25.342	35.091	198.0
11	1:59.779	22.756	36.356	25.320	35.347	198.8
12	1:59.761	23.079	36.308	25.147	35.227	197.7
13	2:04.617	26.500	37.638	25.109	35.370	198.0
14	1:59.452	22.778	36.365	25.213	35.096	200.2
15	1:59.567	22.614	36.413	25.322	35.218	199.9
16	2:09.412	27.909	39.719	25.443	36.341	193.1
17	2:00.093	23.039	36.466	25.400	35.188	201.3
18	2:00.957	23.514	36.900	25.190	35.353	195.5

27 Alvaro DIAZ — ESP
ARCO-MOTOR UNIVERSITY TEAM — YAMAHA

Lap	Time	Sector 1	Sector 2	Sector 3	Sector 4	T.Spd
1	4:19.970	2:42.879	36.702	25.596	34.793	145.5
2	1:58.163	22.774	35.925	24.883	34.581	205.5
3	1:57.808	22.573	35.733	24.952	34.550	201.7
4	1:57.251	22.498	35.665	24.644	34.444	204.4
5	1:59.896	22.262	37.667	25.508	34.459	204.0
6	2:13.257 B	23.834	37.079	25.701	46.643	201.7
7	5:47.298	4:08.388	39.178	25.027	34.705	114.1
8	1:58.219	22.585	36.041	25.091	34.502	200.2
9	2:17.753 B	22.689	36.738	25.868	52.458	197.3

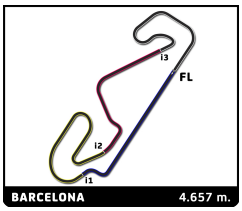

SBK Junior
ESBK CIRCUIT DE BARCELONA-CATALUNYA
Entrenamiento Libre 3

Sector Analysis

Invalidated Lap | Personal Best | Session Best | B Crossing the pit lane

Lap	Time	Sector 1	Sector 2	Sector 3	Sector 4	T.Spd
10	3:47.049 B	1:43.618	41.255	27.669	54.507	148.9
11	6:10.396	4:27.029	37.456	28.699	37.212	143.8
12	2:03.264	22.509	36.589	24.780	39.386	204.4
13	2:26.668 B	23.568	41.156	29.748	52.196	195.5
14	2:17.480	41.203	36.401	25.118	34.758	148.1

28 Valentin PERRONE — ARG
TEAM SPEED RACING — KAWASAKI

Lap	Time	Sector 1	Sector 2	Sector 3	Sector 4	T.Spd
1	2:39.761	55.594	41.792	26.013	36.362	110.4
2	1:58.520	22.610	36.204	24.937	34.769	207.1
3	1:58.980	22.570	36.395	25.171	34.844	205.1
4	1:58.861	22.720	36.145	24.989	35.007	202.1
5	1:59.287	22.723	36.208	25.098	35.258	204.7
6	2:10.697 B	22.816	36.465	25.406	46.010	201.7
7	8:45.230	7:05.969	38.311	25.609	35.341	123.4
8	1:59.724	23.061	36.329	25.255	35.079	196.6
9	1:59.925	23.021	36.497	25.439	34.968	197.7
10	2:08.150 B	23.041	36.398	25.481	43.230	196.6
11	2:14.739	37.454	36.743	25.425	35.117	149.5
12	1:59.759	23.005	36.312	25.318	35.124	197.3
13	1:59.663	23.101	36.289	25.225	35.048	197.7
14	1:59.706	23.121	36.125	25.512	34.948	196.2
15	1:59.974	23.126	36.492	25.198	35.158	195.9
16	1:59.840	23.233	36.411	25.236	34.960	193.8
17	2:00.416	23.648	36.246	25.349	35.173	192.4

31 Max SANCHEZ — ESP
ETG RACING — YAMAHA

Lap	Time	Sector 1	Sector 2	Sector 3	Sector 4	T.Spd
1	2:24.652	44.266	38.045	25.877	36.464	148.5
2	2:01.901	23.522	36.794	25.708	35.877	201.3
3	2:00.956	23.246	37.587	25.078	35.045	199.9
4	2:00.738	23.034	37.163	25.360	35.181	205.9
5	2:00.679	23.138	36.570	25.691	35.280	194.1
6	2:11.108 B	23.573	36.430	25.345	45.760	192.4
7	9:33.774	7:55.162	38.358	25.420	34.834	111.9
8	1:59.171	22.796	36.295	25.187	34.893	199.1
9	1:59.569	22.891	36.361	25.253	35.064	198.8
10	2:06.694	25.377	40.898	25.323	35.096	195.9
11	1:59.671	22.682	36.600	25.314	35.075	206.3
12	1:59.479	22.956	36.394	25.236	34.893	198.8
13	1:59.291	22.870	36.179	25.262	34.980	198.4
14	2:13.007	23.104	40.835	26.771	42.297	195.2
15	2:14.644	23.552	41.328	27.588	42.176	204.0
16	1:59.407	23.047	36.375	25.084	34.901	198.8

32 Rodrigo VALENTE MARTINS — PRT
YAMAHA GV STRATOS — YAMAHA

Lap	Time	Sector 1	Sector 2	Sector 3	Sector 4	T.Spd
1	2:28.852	46.976	38.285	26.391	37.200	150.2
2	2:03.363	23.416	37.370	26.220	36.357	198.8
3	2:02.505	23.363	37.347	25.904	35.891	198.4
4	2:01.276	23.265	36.727	25.941	35.343	202.5
5	2:00.483	23.004	36.453	25.501	35.525	206.3
6	2:00.412	23.027	36.721	25.370	35.294	206.7
7	2:01.219	22.916	36.417	25.933	35.953	202.1
8	2:13.421 B	23.157	36.814	25.398	48.052	204.7
9	8:23.928	6:44.835	37.320	25.938	35.835	142.9
10	2:01.986	23.585	36.829	25.935	35.637	194.5
11	2:01.114	23.322	36.544	25.810	35.438	194.5
12	2:01.026	23.357	36.604	25.773	35.292	194.1
13	2:13.222 B	23.336	36.688	25.940	47.258	195.5
14	2:20.403	42.838	36.714	25.970	34.881	148.9
15	1:59.991	23.164	36.647	25.440	34.740	196.2
16	1:59.656	23.202	36.426	25.281	34.747	195.9
17	2:00.502	23.260	36.305	25.644	35.293	194.8

35 Yeray SAIZ — ESP
KAWASAKI PL RACING JUNIOR TEAM — KAWASAKI

Lap	Time	Sector 1	Sector 2	Sector 3	Sector 4	T.Spd
1	2:42.657	1:01.628	38.499	26.335	36.195	119.9
2	2:00.181	22.736	36.980	25.430	35.035	199.9
3	1:58.681	22.783	36.209	25.101	34.588	201.3
4	1:59.069	22.746	35.954	25.661	34.708	202.1
5	1:57.908	22.496	35.914	25.051	34.447	202.8
6	1:58.541	22.417	36.216	25.291	34.617	205.1
7	2:01.825	22.395	36.337	24.968	38.125	204.7
8	2:00.560	23.157	36.412	25.274	35.717	205.9
9	2:05.198 B	22.721	36.344	25.040	41.093	206.7
10	10:01.510	8:23.437	36.789	26.301	34.983	147.5
11	1:58.534	22.828	35.808	24.978	34.920	201.7
12	1:58.358	22.534	35.907	25.092	34.825	201.7
13	2:00.269	22.801	36.031	25.019	36.418	198.4
14	2:00.837	22.665	36.974	26.103	35.095	202.8
15	2:19.763 B	22.794	35.919	25.063	55.987	200.2
16	2:23.062	44.093	37.555	25.975	35.439	150.8

36 Juho KANTOLA — FIN
KALLIO RACING JUNIOR TEAM — KTM

Lap	Time	Sector 1	Sector 2	Sector 3	Sector 4	T.Spd
1	2:17.044	32.808	39.451	26.671	38.114	130.2
2	2:05.291	23.723	38.182	26.249	37.137	198.0
3	2:04.568	23.998	37.811	26.011	36.748	199.1
4	2:04.025	23.515	37.797	25.988	36.725	198.4
5	2:04.672	24.051	37.558	26.275	36.788	197.0
6	2:04.413	23.827	37.500	26.160	36.926	200.6
7	2:19.493 B	24.059	37.652	26.263	51.519	194.1
8	10:15.896	8:33.125	38.958	26.573	37.240	124.3
9	2:04.687	24.051	37.663	26.212	36.761	193.5
10	2:04.652	23.783	37.833	26.357	36.679	193.1
11	2:04.883	23.900	38.175	26.215	36.593	197.7
12	2:05.251	23.643	38.067	26.647	36.894	195.5
13	2:05.807	23.849	38.173	26.839	36.946	191.7
14	2:25.031 B	24.161	38.664	26.634	55.572	189.1
15	3:49.328	2:07.257	38.824	26.523	36.724	135.2

38 Ola NESBAKKEN — ESP
ALMA RACING TEAM — KAWASAKI

Lap	Time	Sector 1	Sector 2	Sector 3	Sector 4	T.Spd
1	2:15.127	34.076	38.333	26.640	36.078	144.6
2	2:01.701	23.492	37.039	25.659	35.511	196.2
3	2:00.213	23.454	36.632	25.129	34.998	201.7
4	1:59.290	22.858	36.244	25.072	35.116	201.3
5	1:59.642	22.857	36.270	25.386	35.129	206.7
6	2:00.964	23.155	37.119	25.390	35.300	199.9
7	2:00.249	22.905	36.317	25.413	35.614	199.9
8	2:12.802 B	23.724	38.641	25.697	44.740	204.4
9	9:43.145	8:02.883	37.232	25.629	37.401	138.3
10	2:05.725	23.081	36.534	25.478	40.632	198.8

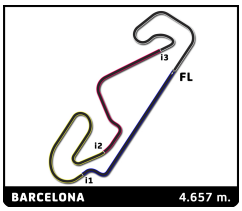

SBK Junior
ESBK CIRCUIT DE BARCELONA-CATALUNYA
Entrenamiento Libre 3

Sector Analysis

Invalidated Lap | Personal Best | Session Best | B Crossing the pit lane

Lap	Time	Sector 1	Sector 2	Sector 3	Sector 4	T.Spd
11	2:00.342	23.231	36.894	25.197	35.020	198.0
12	1:59.515	22.973	36.454	24.914	35.174	205.1
13	1:59.764	22.774	36.347	25.444	35.199	203.6
14	2:00.492	22.882	36.393	25.231	35.986	201.3
15	2:01.318	23.141	37.302	25.699	35.176	202.1
16	1:59.502	23.063	36.187	25.142	35.110	196.2

42 Raul PEREZ — ESP
FUSIÓN RACING TEAM — KAWASAKI

Lap	Time	Sector 1	Sector 2	Sector 3	Sector 4	T.Spd
1	2:25.120	46.425	36.741	25.358	36.596	146.1
2	1:57.493	22.343	36.202	25.100	33.848	211.1
3	1:56.980	22.377	35.649	24.567	34.387	202.1
4	1:56.515	22.278	35.591	24.605	34.041	203.6
5	1:57.187	22.119	35.683	24.770	34.615	204.0
6	2:05.828 B	22.326	36.122	25.185	42.195	204.4
7	3:55.127	2:11.333	40.419	26.162	37.213	133.4
8	1:58.506	23.489	36.100	24.750	34.167	193.1
9	1:57.808	22.882	35.682	24.881	34.363	194.5
10	1:57.465	22.694	35.738	24.927	34.106	195.5
11	2:11.026 B	22.763	37.087	26.013	45.163	196.6
12	2:14.922	39.156	35.990	24.880	34.896	149.1
13	1:57.824	22.705	35.801	24.731	34.587	199.9
14	1:57.546	22.622	35.685	24.923	34.316	197.7
15	2:09.316 B	22.804	36.892	26.942	42.678	201.0
16	3:28.978	1:48.122	39.216	26.011	35.629	128.2
17	1:59.056	23.044	35.997	25.353	34.662	194.1
18	1:58.770	22.949	36.048	24.920	34.853	193.8

44 Daniel OCETE — ESP
DS JUNIOR TEAM — YAMAHA

Lap	Time	Sector 1	Sector 2	Sector 3	Sector 4	T.Spd
1	2:20.152	35.832	39.665	27.536	37.119	134.9
2	2:06.735	24.764	38.313	26.714	36.944	181.5
3	2:04.132	23.912	37.761	26.262	36.197	193.8
4	2:04.822	24.323	37.978	26.287	36.234	184.0
5	2:03.911	23.852	37.599	26.238	36.222	191.4
6	2:07.016	24.328	39.258	26.788	36.642	185.2
7	2:20.471 B	24.386	38.091	26.650	51.344	182.4
8	4:34.867	2:53.247	38.406	26.576	36.638	110.0
9	2:06.630	25.263	38.470	26.411	36.486	184.0
10	2:05.512	24.582	37.945	26.508	36.477	185.5
11	2:04.360	24.062	37.614	26.469	36.215	188.4
12	2:17.581 B	24.455	37.757	26.158	49.211	182.1
13	3:58.566	2:17.233	37.992	26.726	36.615	124.4
14	2:04.223	24.313	37.670	26.237	36.003	187.4
15	2:04.923	24.075	37.832	26.430	36.586	185.5
16	2:04.099	24.217	37.535	26.122	36.225	185.2
17	2:04.852	24.478	37.690	26.339	36.345	180.6

46 Humberto MAIER NETO — BRA
YAMAHA MS RACING TEAM — YAMAHA

Lap	Time	Sector 1	Sector 2	Sector 3	Sector 4	T.Spd
1	2:18.177	39.826	37.019	26.055	35.277	145.2
2	2:01.322	23.038	37.296	25.480	35.508	204.4
3	1:59.905	23.098	36.477	25.187	35.143	198.0
4	1:59.367	22.747	36.154	25.294	35.172	204.0
5	1:59.417	22.970	36.356	25.204	34.887	197.7
6	2:02.209	23.210	37.292	25.944	35.763	198.4
7	1:58.816	22.454	36.263	25.346	34.753	205.5
8	2:16.133 B	24.025	38.180	26.150	47.778	197.0
9	7:58.531	6:20.868	36.192	25.158	36.313	148.1
10	1:58.864	22.440	36.542	25.214	34.668	207.1
11	2:00.369	22.595	36.452	25.519	35.803	203.2
12	1:58.576	22.429	36.202	25.077	34.868	208.3
13	2:04.820	23.051	38.088	26.562	37.119	198.8
14	2:00.120	23.125	36.646	25.410	34.939	201.3
15	2:00.912	23.349	36.657	25.387	35.519	193.1
16	2:00.419	23.204	36.264	25.981	34.970	193.5
17	2:30.651 B	26.846	45.329	26.939	51.537	190.4

47 Ferran HERNANDEZ — ESP
HONDA

Lap	Time	Sector 1	Sector 2	Sector 3	Sector 4	T.Spd
1	2:12.409	33.576	38.232	25.352	35.249	149.1
2	1:58.565	22.499	36.229	24.806	35.031	208.3
3	2:04.373	22.579	38.801	25.841	37.152	203.6
4	1:58.216	22.539	36.264	24.863	34.550	204.7
5	1:58.122	22.486	36.118	24.998	34.520	205.5
6	2:01.857	22.760	38.071	25.499	35.527	202.5
7	2:02.123	22.508	36.806	26.052	36.757	206.7
8	2:15.108 B	23.548	39.288	26.102	46.170	202.1
9	5:37.948 B	3:40.295	42.183	28.405	47.065	149.1
10	2:24.856	41.455	40.495	25.763	37.143	140.5
11	1:58.683	22.929	36.010	25.046	34.698	202.5
12	1:59.879	22.701	36.321	25.275	35.582	204.4
13	1:58.111	22.713	35.965	24.915	34.518	199.5
14	1:59.122	22.313	35.957	24.809	36.043	207.1
15	1:57.917	22.709	35.889	24.824	34.495	202.5
16	2:03.111	22.532	36.217	24.886	39.476	203.6
17	2:26.916 B	23.573	40.368	27.917	55.058	195.2

48 Julio GARCIA — ESP
ESP SOLUTIONS MOTAP RACING TEA — KAWASAKI

Lap	Time	Sector 1	Sector 2	Sector 3	Sector 4	T.Spd
1	2:11.305	29.328	38.645	26.099	37.233	126.0
2	2:00.762	22.919	36.542	25.463	35.838	199.9
3	1:59.595	22.744	36.476	25.327	35.048	201.7
4	2:01.312	23.042	38.800	24.953	34.517	196.2
5	1:58.372	22.385	36.161	25.136	34.690	209.1
6	2:05.770	23.368	42.087	25.316	34.999	196.6
7	2:00.615	22.338	35.865	27.148	35.264	207.1
8	2:04.516	23.379	40.151	25.869	35.117	208.3
9	1:58.628	22.887	36.024	24.999	34.718	204.7
10	1:58.559	22.864	35.999	25.099	34.597	200.6
11	1:58.108	22.762	35.884	24.902	34.560	198.4
12	2:15.413 B	22.681	38.860	26.021	47.851	201.7
13	5:42.087	4:01.928	39.913	25.201	35.045	125.5
14	1:58.074	22.790	35.882	24.919	34.483	197.3
15	1:57.053	22.396	35.739	24.677	34.241	204.7
16	2:13.653	22.528	39.299	27.142	44.684	203.2
17	2:20.967	24.542	51.211	26.762	38.452	198.0
18	1:59.768	23.030	36.489	25.103	35.146	197.0

51 Juan P. URIOSTEGUI — MEX
I+DENT RACING TEAM — YAMAHA

Lap	Time	Sector 1	Sector 2	Sector 3	Sector 4	T.Spd
1	2:32.872	53.310	37.737	25.997	35.828	120.7
2	2:01.254	23.243	36.823	25.517	35.671	198.8
3	2:01.097	23.119	36.279	25.703	35.996	200.2

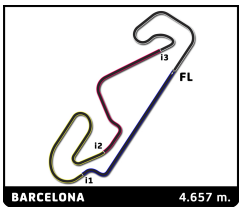

SBK Junior
ESBK CIRCUIT DE BARCELONA-CATALUNYA
Entrenamiento Libre 3

Sector Analysis

__ Invalidated Lap Personal Best Session Best **B** Crossing the pit lane

Lap	Time	Sector 1	Sector 2	Sector 3	Sector 4	T.Spd
4	2:00.558	22.861	36.797	25.761	35.139	202.8
5	2:00.232	23.439	36.461	25.271	35.061	201.3
6	1:59.924	23.093	36.265	25.141	35.425	203.6
7	2:01.638	23.033	36.435	25.338	36.832	202.1
8	2:01.058	23.414	36.775	25.482	35.387	195.5
9	2:13.735 B	23.311	37.547	25.585	47.292	195.5
10	4:32.598	2:53.025	37.959	26.211	35.403	114.8
11	2:00.196	23.080	36.512	25.429	35.175	199.5
12	1:59.278	22.941	36.162	25.403	34.772	204.0
13	2:00.351	22.995	36.283	25.175	35.898	201.7
14	2:01.068	23.302	37.036	25.454	35.276	197.3
15	2:01.646	23.159	36.860	25.504	36.123	199.1
16	2:01.365	23.399	36.805	25.647	35.514	194.5
17	2:07.366	26.733	38.623	25.928	36.082	193.5
18	2:00.994	23.763	36.776	25.362	35.093	191.7
19	2:00.836	22.968	36.840	25.495	35.533	200.6

53 Hector YEBRA — ESP — KAWASAKI

Lap	Time	Sector 1	Sector 2	Sector 3	Sector 4	T.Spd
1	2:16.032	36.448	37.693	25.966	35.925	144.4
2	2:00.834	23.060	36.941	25.403	35.430	195.9
3	1:59.369	22.966	36.181	25.340	34.882	201.3
4	1:58.682	23.033	35.998	25.207	34.444	197.7
5	1:58.510	22.473	36.054	25.074	34.909	208.7
6	1:59.595	22.427	36.307	25.431	35.430	208.3
7	2:02.291	23.275	36.772	26.367	35.877	200.2
8	1:59.634	23.040	36.023	25.545	35.026	197.0
9	1:58.743	22.699	36.087	25.155	34.802	205.1
10	2:23.403 B	25.186	41.850	26.831	49.536	199.1
11	11:08.983	9:20.375	42.847	26.986	38.775	84.5
12	2:02.699	24.681	37.151	25.824	35.043	174.2
13	1:59.893	22.914	36.063	25.669	35.247	196.6
14	1:58.987	23.028	36.168	25.156	34.635	199.1
15	1:59.513	23.300	36.048	25.231	34.934	189.1
16	2:02.842	23.194	38.791	25.841	35.016	198.4

57 Antonio TORRES — ESP
DEZA ? BOX 77 RACING TEAM — KAWASAKI

Lap	Time	Sector 1	Sector 2	Sector 3	Sector 4	T.Spd
1	2:35.657	56.102	37.946	25.895	35.714	144.8
2	2:00.301	23.106	36.871	25.106	35.218	200.6
3	1:59.589	22.913	36.455	25.289	34.932	202.1
4	1:58.921	22.349	36.117	25.402	35.053	208.7
5	1:59.442	22.856	36.310	25.023	35.253	202.8
6	1:59.448	22.899	36.370	25.041	35.138	203.2
7	2:19.475 B	23.093	39.687	26.812	49.883	199.1
8	8:33.436	6:35.379	49.610	28.121	40.326	119.7
9	1:58.959	22.983	36.208	25.203	34.565	200.2
10	1:58.859	22.570	35.845	25.120	35.324	202.1
11	2:02.000	23.333	38.462	25.199	35.006	198.4
12	1:58.758	22.776	35.996	25.155	34.831	202.1
13	2:04.738	23.493	40.893	25.266	35.086	198.4

58 Isaac RUIVINHO MARTINS ROSA — PRT
TEAM MOTOCLUBE LOULÉ CONCELH — KAWASAKI

Lap	Time	Sector 1	Sector 2	Sector 3	Sector 4	T.Spd
1	2:45.634	57.786	39.911	27.992	39.945	135.7
2	2:09.192	24.939	39.395	26.960	37.898	187.1
3	2:07.554	24.360	38.546	26.947	37.701	191.4
4	2:25.569 B	24.531	41.030	27.559	52.449	192.1
5	7:20.449	5:38.512	38.328	26.658	36.951	93.6
6	2:05.001	24.215	38.086	26.138	36.562	191.1
7	2:04.534	23.941	37.785	26.286	36.522	195.9
8	2:04.763	24.005	37.842	26.276	36.640	192.8
9	2:19.731 B	24.219	38.203	26.559	50.750	191.4
10	7:21.795	5:39.844	38.188	26.420	37.343	138.3
11	2:03.869	23.860	37.728	26.116	36.165	195.9
12	2:03.526	23.753	37.412	25.791	36.570	189.7
13	2:04.302	23.807	37.627	26.153	36.715	193.1
14	2:07.602	23.848	39.218	27.499	37.037	192.4

72 Yeray RUIZ — ESP
YAMAHA MS RACING — YAMAHA

Lap	Time	Sector 1	Sector 2	Sector 3	Sector 4	T.Spd
1	2:17.609	39.650	36.971	25.956	35.032	147.7
2	1:59.023	23.158	36.116	24.871	34.878	204.4
3	1:57.780	22.745	35.893	25.040	34.102	197.7
4	1:57.512	22.561	35.725	25.175	34.051	203.2
5	2:04.173	27.206	37.129	24.949	34.889	196.2
6	1:56.940	22.306	35.312	24.791	34.531	202.1
7	2:02.859	24.868	38.007	25.340	34.644	196.6
8	2:10.303 B	22.200	35.667	24.975	47.461	208.7
9	8:07.501	6:29.656	36.302	25.135	36.408	146.5
10	1:56.822	22.315	35.433	24.737	34.337	200.6
11	2:02.902	22.559	36.758	27.567	36.018	198.8
12	1:56.121	22.246	35.465	24.592	33.818	208.3
13	1:59.987	22.343	35.766	26.097	35.781	201.0
14	1:57.306	22.236	35.520	24.653	34.897	202.8
15	2:12.716	23.135	35.747	25.586	48.248	197.3
16	2:22.987 B	22.891	35.863	27.851	56.382	197.0

74 Juan A. CONESA — ESP
TEAM LAGLISSE

Lap	Time	Sector 1	Sector 2	Sector 3	Sector 4	T.Spd
1	2:11.543	31.952	37.437	25.677	36.477	136.9
2	1:58.956	22.413	36.581	25.251	34.711	204.7
3	2:04.998	23.140	38.163	25.516	38.179	192.4
4	1:58.776	22.441	36.501	24.871	34.963	206.3
5	1:57.463	22.465	35.646	24.919	34.433	200.2
6	2:03.222	22.983	40.534	24.836	34.869	203.2
7	2:12.543 B	22.777	36.977	25.823	46.966	203.6
8	9:25.860	7:44.022	41.381	25.301	35.156	119.7
9	1:58.112	22.800	35.877	24.999	34.436	194.8
10	2:22.293	22.720	46.889	28.296	44.388	195.2
11	2:02.648	22.837	39.590	24.705	35.516	200.2
12	1:57.247	22.457	35.332	24.591	34.867	202.5
13	1:56.618	22.268	35.760	24.501	34.089	203.2
14	1:57.300	22.516	35.774	24.857	34.153	201.7
15	2:00.720	23.675	36.889	25.361	34.795	183.6
16	1:57.182	22.780	35.703	24.645	34.054	194.8

81 Juan E. RIVERA — COL
AUSTIN RACING VHC LIQUI MOLY — KAWASAKI

Lap	Time	Sector 1	Sector 2	Sector 3	Sector 4	T.Spd
1	2:26.109	47.232	37.894	25.669	35.314	147.1
2	2:00.196	22.974	36.299	25.238	35.685	200.2
3	2:00.406	23.555	36.525	25.312	35.014	195.9
4	2:00.041	23.057	36.470	25.472	35.042	200.2
5	2:14.142 B	23.228	37.451	26.546	46.917	193.5

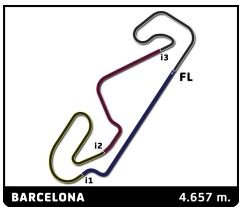

SBK Junior
ESBK CIRCUIT DE BARCELONA-CATALUNYA
Entrenamiento Libre 3

Sector Analysis

Invalidated Lap | Personal Best | Session Best | **B** Crossing the pit lane

Lap	Time	Sector 1	Sector 2	Sector 3	Sector 4	T.Spd
6	3:33.873	1:52.637	39.825	25.918	35.493	131.3
7	2:00.017	23.777	36.032	25.278	34.930	186.2
8	1:59.308	23.088	36.171	25.182	34.867	196.6
9	1:59.549	22.801	36.378	25.341	35.029	200.6
10	2:12.034 B	22.961	36.289	25.216	47.568	200.2
11	7:41.920	5:46.101	54.262	26.009	35.548	127.0
12	2:00.953	23.316	36.934	25.305	35.398	190.4
13	2:02.811	23.054	37.104	27.621	35.032	201.0
14	2:07.077	22.891	37.037	25.414	41.735	197.7
15	2:00.890	23.349	36.877	25.338	35.326	191.7
16	2:02.472	23.338	37.338	25.456	36.340	191.1

84 Hector DOMINGUEZ — ESP
I+DENT RACING TEAM — YAMAHA

Lap	Time	Sector 1	Sector 2	Sector 3	Sector 4	T.Spd
1	2:25.203	44.603	37.556	26.209	36.835	143.2
2	2:01.711	23.299	37.141	25.538	35.733	201.3
3	2:00.711	23.133	36.964	25.551	35.063	201.0
4	2:00.649	23.113	36.831	25.458	35.247	200.2
5	2:00.670	23.270	36.566	25.633	35.201	195.9
6	2:00.682	23.706	36.536	25.248	35.192	193.1
7	2:08.169	23.385	36.899	27.344	40.541	193.1
8	2:01.522	23.749	36.709	25.322	35.742	198.4
9	1:59.895	23.096	36.309	25.357	35.133	200.6
10	2:21.279 B	23.681	42.545	26.884	48.169	191.7
11	2:53.692	1:09.501	43.082	25.225	35.884	110.5
12	2:00.782	23.135	36.476	25.783	35.388	194.8
13	2:12.657	23.551	39.392	27.441	42.273	192.4
14	2:07.830	24.116	42.342	26.147	35.225	189.4
15	1:59.653	22.961	36.237	25.282	35.173	199.9
16	2:02.541	22.874	36.544	25.624	37.499	197.7
17	2:14.859	23.444	36.790	25.868	48.757	197.3
18	2:25.561 B	23.900	39.011	28.535	54.115	194.5
19	2:45.974	1:06.396	37.346	26.034	36.198	141.0

85 Marcos LOPEZ — ESP
ALMA RACING TEAM — KAWASAKI

Lap	Time	Sector 1	Sector 2	Sector 3	Sector 4	T.Spd
1	3:57.207	2:15.934	38.178	26.431	36.664	133.4
2	2:03.948	23.478	38.358	26.148	35.964	195.9
3	2:01.510	23.369	36.668	25.891	35.582	197.3
4	2:01.273	23.192	36.802	25.780	35.499	197.7
5	2:01.640	23.218	36.682	25.683	36.057	197.3
6	2:05.891	23.816	39.283	26.300	36.492	197.0
7	2:10.816	28.742	38.887	26.028	37.159	197.0
8	2:00.457	23.210	36.395	25.514	35.338	201.0
9	2:28.727 B	24.312	41.847	28.383	54.185	202.1
10	5:26.061	3:46.074	37.426	26.163	36.398	128.5
11	2:02.563	23.523	37.234	25.866	35.940	199.9
12	2:01.696	22.846	37.400	25.765	35.685	203.2
13	2:00.949	23.062	36.731	25.626	35.530	201.7
14	2:00.603	23.060	36.637	25.569	35.337	200.6
15	2:01.311	23.109	36.746	25.549	35.907	200.6
16	2:00.916	22.968	37.007	25.567	35.374	202.8
17	2:01.034	23.155	36.800	25.424	35.655	197.3

91 Borja JIMENEZ — ESP
ESP SOLUTIONS MOTAP RACING TEA — KAWASAKI

Lap	Time	Sector 1	Sector 2	Sector 3	Sector 4	T.Spd
1	2:10.703	31.712	37.605	25.628	35.758	137.6
2	2:00.558	23.158	36.758	25.299	35.343	193.8
3	2:02.644	22.579	37.441	25.470	37.154	204.7
4	1:58.698	22.993	36.287	24.956	34.462	195.9
5	2:03.671	27.008	37.277	24.993	34.393	201.7
6	1:58.541	22.360	35.879	25.193	35.109	199.5
7	2:12.129 B	22.829	36.711	25.332	47.257	205.5
8	5:46.813	4:11.145	36.145	25.044	34.479	136.6
9	1:58.210	22.648	36.159	25.022	34.381	205.5
10	1:59.454	22.928	36.242	25.475	34.809	187.8
11	2:13.329 B	23.006	36.002	25.476	48.845	197.7
12	2:20.008	41.724	37.430	25.523	35.331	103.6
13	1:59.807	22.663	35.988	25.368	35.788	199.9
14	1:58.573	22.754	36.085	24.951	34.783	198.8
15	1:59.622	22.968	36.228	24.906	35.520	198.0
16	1:59.898	23.028	36.726	25.242	34.902	194.8
17	2:21.025 B	22.848	36.086	26.117	55.974	198.0
18	2:21.792	42.626	38.155	25.494	35.517	151.4

94 Facundo A. LLAMBIAS — URY
KAWASAKI PL RACING JUNIOR TEAM — KAWASAKI

Lap	Time	Sector 1	Sector 2	Sector 3	Sector 4	T.Spd
1	3:03.375	1:21.622	39.096	26.320	36.337	127.0
2	2:01.923	23.328	37.094	25.663	35.838	198.8
3	2:00.364	22.967	36.718	25.339	35.340	199.9
4	2:10.971 B	22.679	36.810	26.164	45.318	202.5
5	6:43.426	5:03.149	38.896	25.625	35.756	121.7
6	1:59.912	22.981	36.330	25.259	35.342	199.5
7	2:00.458	22.894	36.764	25.365	35.435	199.9
8	2:01.008	22.918	36.625	25.755	35.710	201.0
9	2:00.869	22.760	36.615	26.097	35.397	201.3
10	1:59.463	22.691	36.281	25.237	35.254	201.3
11	2:03.686	22.683	36.412	25.096	39.495	203.6
12	2:03.227	23.143	38.226	25.416	36.442	199.9
13	1:59.783	22.399	36.574	25.394	35.416	204.4
14	2:03.545	22.650	37.417	28.368	35.110	202.5
15	2:04.915	22.521	36.524	25.246	40.624	204.0
16	2:00.747	22.969	36.759	25.385	35.634	198.0
17	2:04.053	22.964	36.839	27.172	37.078	199.1

95 Afonso SIMOES DE ALMEIDA — PRT
MIGUEL OLIVEIRA FAN CLUB RACING — YAMAHA

Lap	Time	Sector 1	Sector 2	Sector 3	Sector 4	T.Spd
1	2:22.073	40.397	38.162	26.312	37.202	134.9
2	2:04.503	23.795	37.714	26.110	36.884	202.1
3	2:02.721	23.132	37.663	25.945	35.981	202.8
4	2:01.716	22.970	37.240	25.688	35.818	205.5
5	2:01.867	23.213	37.153	25.630	35.871	198.0
6	2:01.971	22.930	36.953	25.588	36.500	204.0
7	2:03.475	23.566	37.741	25.665	36.503	196.6
8	2:15.812 B	23.550	37.677	25.695	48.890	205.9
9	11:26.510	9:45.801	38.105	25.832	36.772	136.2
10	2:02.408	23.553	37.290	25.688	35.877	196.6
11	2:02.742	23.629	37.478	25.847	35.788	195.9
12	2:01.207	23.097	37.133	25.404	35.573	201.0
13	2:03.226	23.494	37.200	25.445	37.087	196.2
14	2:05.011	24.099	38.685	26.320	35.907	194.8
15	2:01.975	23.610	37.063	25.685	35.617	193.5

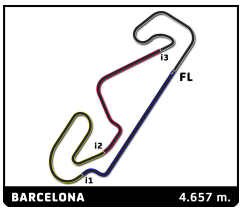

SBK Junior

ESBK CIRCUIT DE BARCELONA-CATALUNYA

Entrenamiento Libre 3

Sector Analysis

__ Invalidated Lap Personal Best Session Best **B** Crossing the pit lane

96 Marc VICH — ESP
DS RACING SCHOOL — YAMAHA

Lap	Time	Sector 1	Sector 2	Sector 3	Sector 4	T.Spd
1	2:21.732	36.430	39.915	27.739	37.648	115.9
2	2:06.810	24.481	38.328	27.002	36.999	190.7
3	2:05.911	24.263	38.203	26.646	36.799	187.4
4	2:06.041	24.586	38.178	26.605	36.672	188.4
5	2:05.637	24.360	38.040	26.645	36.592	187.4
6	2:06.057	24.398	38.092	26.867	36.700	184.6
7	2:17.902 B	24.584	38.167	26.736	48.415	182.1
8	4:31.992	2:49.539	38.490	27.027	36.936	105.3
9	2:06.569	24.685	38.605	26.750	36.529	184.9
10	2:05.551	24.435	38.030	26.582	36.504	183.6
11	2:04.582	23.914	38.196	26.236	36.236	190.7
12	2:18.244 B	24.541	38.007	26.394	49.302	181.8
13	3:58.192	2:15.950	38.395	26.749	37.098	124.5
14	2:04.724	24.159	37.802	26.304	36.459	194.5
15	2:04.792	24.135	37.861	26.343	36.453	185.2
16	2:04.730	24.159	37.774	26.367	36.430	188.1
17	2:05.382	24.364	37.940	26.458	36.620	183.0

97 Johan GIMBERT — FRA
TPR KAWASAKI — KAWASAKI

Lap	Time	Sector 1	Sector 2	Sector 3	Sector 4	T.Spd
1	2:25.631	46.997	37.740	25.839	35.055	152.3
2	1:58.904	22.629	36.177	25.203	34.895	213.2
3	1:58.982	22.683	36.431	25.175	34.693	202.5
4	1:58.617	22.704	36.004	25.222	34.687	201.7
5	1:58.112	22.684	35.871	24.884	34.673	202.1
6	2:16.510 B	23.914	38.318	26.250	48.028	202.1
7	9:07.813	7:25.711	36.821	28.196	37.085	144.8
8	1:58.785	22.763	36.106	25.218	34.698	201.7
9	1:58.870	22.936	36.019	25.059	34.856	197.7
10	2:00.205	23.011	36.163	25.650	35.381	197.0
11	2:04.786	24.527	39.733	25.439	35.087	197.0
12	2:13.044 B	22.835	36.557	26.044	47.608	199.1
13	5:57.705	4:12.383	42.972	27.078	35.272	122.3
14	1:58.940	22.835	36.034	24.966	35.105	196.2
15	1:58.602	22.619	36.026	24.948	35.009	203.2

98 Daniel MOGEDA — ESP
ESP SOLUTIONS MOTAP RACING TEA — KAWASAKI

Lap	Time	Sector 1	Sector 2	Sector 3	Sector 4	T.Spd
1	2:12.186	33.688	37.781	25.500	35.217	144.6
2	2:06.773 B	22.885	36.175	25.037	42.676	203.6
3	7:58.041	6:11.619	45.753	25.634	35.035	155.3
4	2:00.212	22.334	35.588	26.925	35.365	205.5
5	2:05.157	25.229	39.108	25.829	34.991	209.1
6	2:06.340 B	23.130	36.556	25.455	41.199	201.3
7	5:52.302	4:12.291	40.186	25.196	34.629	152.7
8	1:57.416	22.709	35.632	24.836	34.239	199.5
9	1:58.341	23.010	36.204	24.881	34.246	204.0
10	1:59.898	22.517	35.740	25.061	36.580	202.1
11	1:56.320	21.904	35.217	24.710	34.489	207.9
12	1:56.883	22.298	35.536	24.775	34.274	204.0
13	2:29.816	23.515	37.576	27.611	1:01.114	195.2
14	2:23.747 B	23.080	35.965	28.442	56.260	195.2
15	2:22.406	41.886	39.987	26.089	34.444	152.3